
# **Horizontal Type, Monopole Floating Board-to-Board Connector**

# **KP21A Series**



# Features

# 1. Slim & low profile

Slim and low-profile monopole connector ideal for horizontal board-to-board connection inside LED lighting applications.

# 2. Long Effective Mating Length

Improved contact reliability with 1.3mm effective mating length.

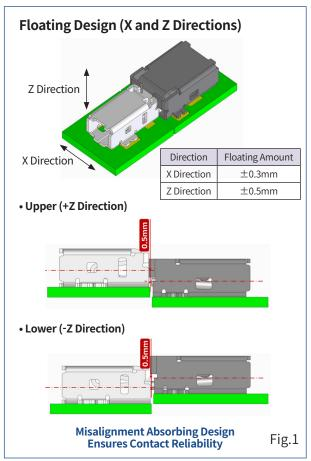
# 3. Floating design

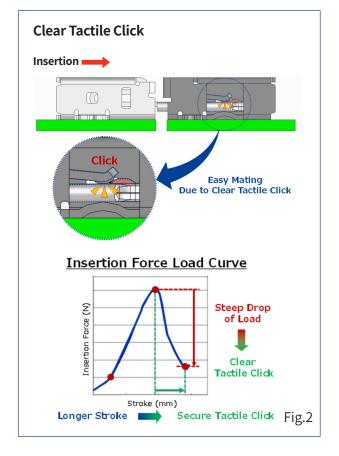
Absorbs displacement in both the X and Z axis. Secure connection and high contact reliability. (Fig.1)

# 4. Clear tactile click

Tactile click prevents incomplete mating and enhances mating

# 5. High current capacity: 3A





# ■ Product Specifications

	Rated Current	3A	Operating Temperature	-55 to +85°C (Note1)
Ratings			Operating Humidity Range	25 to 85% (Note2)
Raungs	Dated Voltage	125V AC	Storage Temperature	-10 to +50°C (Note3)
	Rated Voltage		Storage Humidity Range	85% or less (Note2)

Items	Specifications	Conditions	
1. Contact Resistance	20mΩ Max. (Note4)	Open voltage 20 mV AC or less Test current 10mA	
No electrical discontinuity of $1\mu s$ or more Contact resistance : $30m\Omega$ or less after initial testing No mechanical damage on the parts		Frequency 10 to 55 to 10 Hz/min, Single amplitude 1.52 mm, 5 minutes in 3 directions	
3. Shock	No electrical discontinuity of $1\mu s$ or more Contact resistance : $30m\Omega$ or less after initial testing No mechanical damage on the parts	Acceleration 490m/s², duration 11ms, half-sine wave, 3 times in 3 directions, for a total 18 times.	
4. Humidity	Contact resistance : $30m\Omega$ or less after initial testing No mechanical damage on the parts	g Exposed at 85°C, 85%RH, 240 Hours	
5. Temperature Cycle	Contact resistance : $30m\Omega$ or less after initial testing No mechanical damage on the parts	25 Cycles ( 1 Cycle = 1 Hour) Temperature : -55 to +85°C	
6. Mating Durability Contact resistance : $30m\Omega$ or less after initial testing No mechanical damage on the parts		10 times insertion/withdrawal	
7. Resistance to Soldering Heat	No deformation in appearance or significant damage to contacts	Reflow: Peak temperature between 250 to 220°C for 60 sec. Max. Hand Solder: Solder iron temperature of 245°C for 3 sec.	

Note 1: Includes the temperature rise due to current flow.

Note 2: Use without condensation on parts.

Note 3: The storage condition refers to long-term storage of the product before assembly.

The operating temperature and humidity range apply after board mounting in the non-energized state.

Note 4: Contact resistance includes conductor resistance unless otherwise specified.

Testing should be conducted under a temperature of 15 to 35°C with air pressure of 86 to 106kpa and relative humidity 25 to 85%.

# Material / Finish

Item	Material	Finish
Plug	Phosphor Bronze	Tin Plating
Socket	Phosphor Bronze	Tin Plating

# Product Number Structure

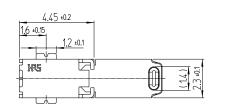
Refer to the chart below when determining the product specifications from the product number. Please select from the product numbers listed in this catalogue when placing orders.

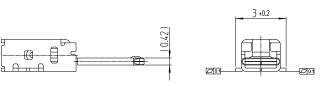
 $\frac{\mathsf{KP21}}{\bullet} \quad \frac{\mathsf{A}}{\bullet} \quad \frac{\mathsf{1}}{\bullet} \quad \frac{\mathsf{P}}{\bullet} \quad \frac{(800)}{\bullet}$ 

Series Name	KP21	4 Type of	P: Plug
Connector Type	A : Floating Board-to-Board	Connector	S : Socket
3 Number of contacts	1Pos.	Specification	(800): Tin Plating, Emboss Package

# ■ Plug(SMT)



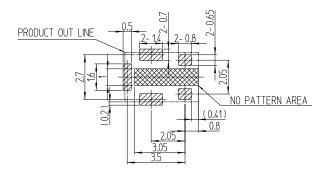





Unit: mm

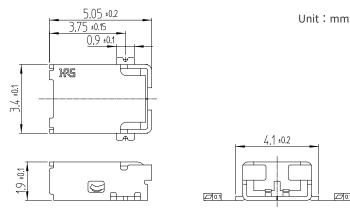
Part No.	HRS No.	Purchase Unit
KP21A-1P(800)	480-0633-0 00	4,500pcs/Reel

# Recommended PCB Dimensions (t=1.6mm)



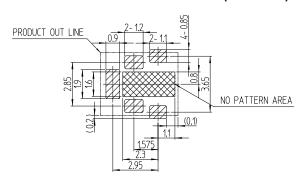
# Socket (SMT)





KP21A-1S(800) 480-0632-0 00 4,500pcs/Reel	Part No.	HRS No.	Purchase Unit
	KP21A-1S(800)	480-0632-0 00	4,500pcs/Reel

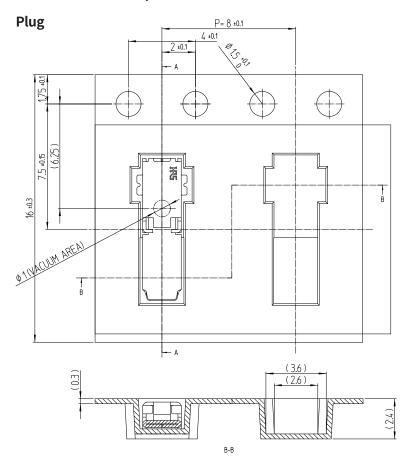
# • Recommended PCB Dimensions (t=1.6mm)

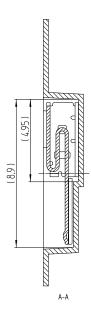


Ø 0.1

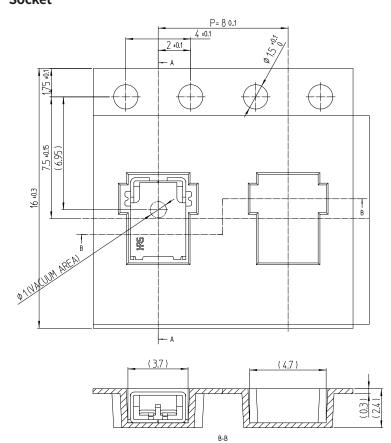
# Packaging Specification

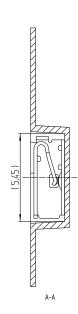
# Embossed Carrier Tape Dimensions



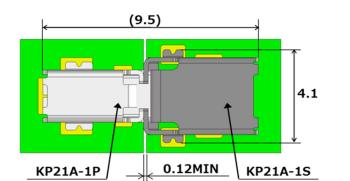


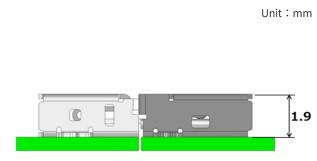
# Socket



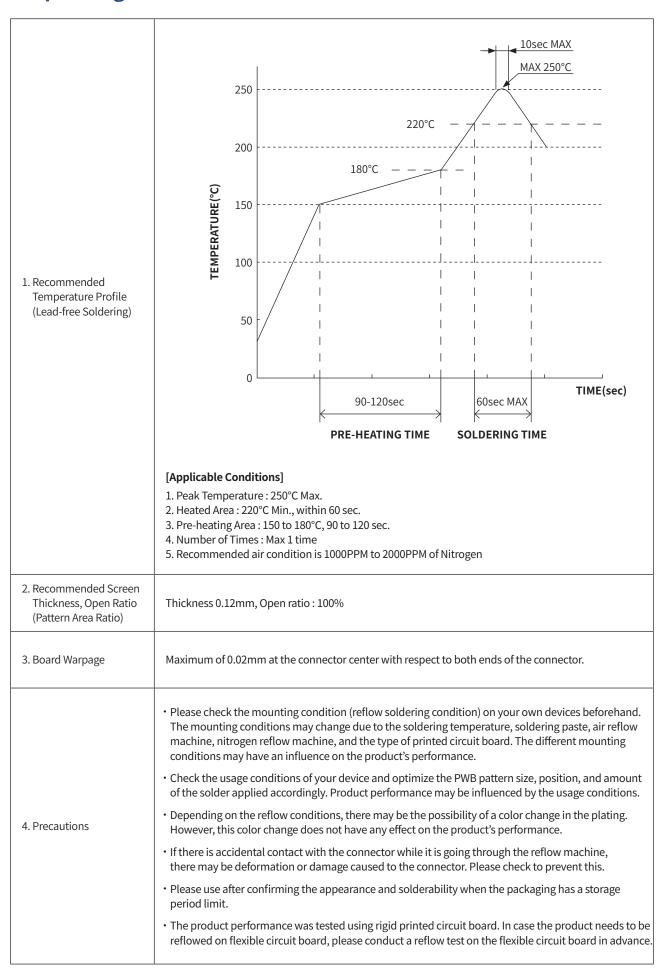


# **◆ Mated Dimensions**





# Operating Precautions



# **●** While taking in consideration

Specifications mentioned in this catalog are reference values.

When considering to order or use this product, please confirm the "Drawing" and "Product Specifications" sheets.

Use an appropriate cable when using the connector in combination with cables.

If considering usage of a non-specified cable, please contact your sales representative.

If assembly process is done by jigs & tools which are not identified by Hirose assurance will not be given.

If considering usage for below mentioned applications, please contact your sales representative.

In cases where the application will demand a high level of reliability, such as automotive, medical instruments, public infrastructure, aerospace/ defense etc. Hirose must review before assurance of reliability can be given.

# [ JAPAN ]

### Headquarters

HIROSE ELECTRIC CO., LTD.

Phone: +81-45-620-7410 http://www.hirose.com

# [ U.S.A ]

# US Headquarters / CHICAGO Office

# HIROSE ELECTRIC (U.S.A.), INC.

Phone: +1-630-282-6700 http://www.hirose.com/us/

## SAN JOSE Office

### HIROSE ELECTRIC (U.S.A.), INC.

Phone: +1-408-253-9640

# DETROIT Office (AUTOMOTIVE)

## HIROSE ELECTRIC (U.S.A.), INC.

Phone: +1-734-542-9963 http://www.hirose.com/us/

# **BOSTON Office**

### HIROSE ELECTRIC (U.S.A.), INC.

Phone: +1-978-655-9850 http://www.hirose.com/us/

### DALLAS Office

### HIROSE ELECTRIC (U.S.A.), INC.

Phone: +1-972-324-3370 http://www.hirose.com/us/

### **IRVINE Office**

### HIROSE ELECTRIC (U.S.A.), INC.

Phone: +1-949-930-3750 http://www.hirose.com/us/

# [ THE NETHERLANDS ]

# EU Headquarters / AMSTERDAM OFFICE

# HIROSE ELECTRIC EUROPE B.V.

Phone: +31-20-6557460 http://www.hirose.com/eu/

# [ UNITED KINGDOM ]

# HIROSE ELECTRIC EUROPE B.V.

Phone: +44-1908-202050

# [ GERMANY ]

### GERMAN Branch / STUTTGART Office

### HIROSE ELECTRIC EUROPE B.V.

Phone: +49-711-456002-1 http://www.hirose.com/eu/

### NUREMBERG Office

# HIROSE ELECTRIC EUROPE B.V.

Phone: +49-911-326889-63 http://www.hirose.com/eu/

# HIROSE ELECTRIC EUROPE B.V.

Phone: +49-511-978261-30

# [ FRANCE ]

### PARIS Office

### HIROSE ELECTRIC EUROPE B.V.

Phone: +33-1-85764886 http://www.hirose.com/eu/

# [ ITALY ]

### MILAN Office

## HIROSE ELECTRIC EUROPE B.V.

Phone: +39-02-36636350 http://www.hirose.com/eu/

# [ CHINA ]

# CHINA Headquarters / SHANGHAI Branch

# HIROSE ELECTRIC ( CHINA ) CO., LTD.

Phone: +86-21-6391-3355 http://www.hirose.com/cn/

# SHENZHEN Branch

# HIROSE ELECTRIC ( CHINA ) CO., LTD.

Phone: +86-755-8207-0851

# **BEIJING Branch**

# HIROSE ELECTRIC ( CHINA ) CO.,LTD.

Phone: +86-10-5165-9332 http://www.hirose.com/cn/

# **GUANGZHOU Branch**

# HIROSE ELECTRIC ( CHINA ) CO.,LTD.

Phone: +86-180-9895-1861 http://www.hirose.com/cn/

# [ HONG KONG ]

# HONG KONG Office

HIROSE ELECTRIC HONGKONG TRADING CO., LTD.

Phone: +852-2803-5338 http://www.hirose.com/hk/

## [ TAIWAN ]

## TAIWAN Office

### HIROSE ELECTRIC (TAIWAN) CO., LTD.

Phone: +886-2-2555-7377 http://www.hirose.com/tw/

# [ KOREA ]

# **KOREA Office**

## HIROSE KOREA CO.,LTD.

Phone: +82-31-496-7000

# [ SINGAPORE ]

### SINGAPORE Office

# HIROSE ELECTRIC SINGAPORE PTE. LTD.

Phone: +65-6324-6113 http://www.hirose.com/sg/

# [ THAILAND ]

### **BANGKOK Liaison Office**

## HIROSE ELECTRIC SINGAPORE PTE. LTD.

Phone: +66-2-686-1255 http://www.hirose.com/sg/

# [ MALAYSIA ]

# PENANG Representative Office

# HIROSE ELECTRIC SINGAPORE PTE. LTD.

Phone: +60-4-648-5536

# [ INDIA ]

# BANGALORE Office

# HIROSE ELECTRIC INDIA PVT. LTD.

Phone: +91-80-4120-1907 http://www.hirose.com/sg/

# **DELHI Office**

# HIROSE ELECTRIC INDIA PVT. LTD.

Phone: +91-120-660-8018 http://www.hirose.com/sg/

# HIROSE ELECTRIC CO.,LTD.

2-6-3, Nakagawa Chuoh, Tsuzuki-Ku, Yokohama-Shi 224-8540, JAPAN