
2mm Pitch Connector Directly Mounted on Board

DF4 Series



■Features

1. Cost Saving for Header

Thanks to the insertion/extraction socket and the harness product at the both connector edges, one of two headers necessary at both edge sockets can be saved without losing the function to separate individual boards.

2. Miniature and Multiple Contacts

The miniature connector has broad variations in contact number.

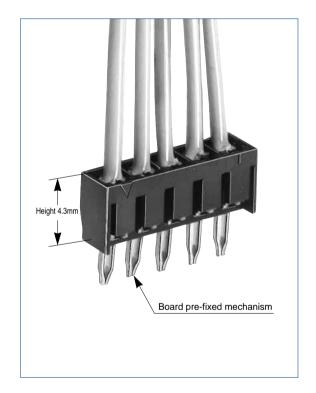
Board mounting height: 4.3mm (Crimping Single row) Maximum contact number: 28 contacts (Crimping Double row)

3. Board Pre-fixed Mechanism

The insertion state to the board is a light crimping, which enables the pre-fixed process to the board.

Applications

Note PC, Small business equipment



■Product Specifications

	Current rating	Crimping		AWG 24	: 3A/pin	Operating Temperature Range	-30 to +85°C(Note 1)
Datina	(Note 1)		Cable Size	AWG 26	: 2A/pin	Operating Moisture Range	40 to 80%
Rating				AWG 28	: 1A/pin	Storage Temperature Range	-10 to +60°C(Note 2)
	Voltage rating	Crimping		250V AC/DC		Storage Moisture Range	40 to 70%

Item	Specification	Condition	
1. Insulation Resistance	1000M ohms Min	500V DC	
2. Withstanding voltage	No flashover or insulation breakdown.	650V AC/1 minute	
3. Crimping Area Resistance	30m ohms Max.	100mA	
4. Vibration	No damage, cracks, or parts looseness.	Frequency: 10 to 55 Hz, single amplitude of 0.75 mm, 2	
		hours in each of the 3 directions.	
5. Humidity (Steady state)	Contact resistance: 30m ohms Max Insulation resistance:500M ohms Min	96 hours at temperature of 40°C and humidity of 90% to 95%	
6. Temperature Cycle	Contact resistance: 30m ohms Max Insulation resistance: 1000M ohms Min	Temperature $-55 \rightarrow 5$ to $35 \rightarrow +85 \rightarrow -5$ to 35° C	
		time $30 \rightarrow 5 \text{ to } 15 \rightarrow 30 \rightarrow 5 \text{ to } 15 \text{ min under}$	
		5 cycles.	
7. Resistance to Soldering heat	No deformation of components affecting performance.	Manual soldering: 300℃ for 3 seconds	
		Flow: 250°C for 10 seconds	

- Note 1: The rated current will be changed according to cable sizes for use.
- Note 2: Includes temperature rise caused by current flow.
- Note 3: The term "storage" refers to products stored for long period of time prior to mounting and use. Operating Temperature Range and Humidity range covers non conducting condition of installed connectors in storage, shipment or during transportation.
- Note 4: Information contained in this catalog represents general requirements for this Series. Contact us for the drawings and specifications for a specific part number shown.

■Material

Product	Part	Material	Finish	Remarks
Crimping Plug	Insulator	Polyamide	Black	UL94V-0
Crimping Contact for Plug	Contact	Brass	Tin plating	

■Ordering Information


Connector

1 Series Name: DF4	4 Contact Pitch: 2mm	
2 Number of Contact: 2 to 9, 4 to 28	5 Connection Type	
3 Connector Type	C: Crimping socket	
P: Single row plug		
DP: Double row plug		

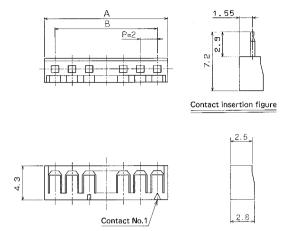
Contact

Applicable cable size	Packaging Type
2428 : AWG24 to 28	PCF: Plug contact/Reel
	PC: Plug contact/Bag

■Single Row Crimping Plug



• Applicable Through-hole Diameter : $\phi 0.8^{+0.1}_{-0.1}$

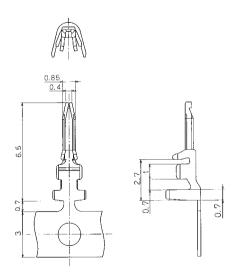


Unit:mm

Part Number	CL No.	Number of Contacts	Α	В	RoHS2
DF4- 2P-2C	544-0003-4	2	4.5	2.0	
DF4- 3P-2C	544-0004-7	3	6.5	4.0	
DF4- 4P-2C	544-0005-0	4	8.5	6.0	Yes
DF4- 5P-2C	544-0006-2	5	10.5	8.0	
DF4- 9P-2C	544-0010-0	9	18.5	16.0	

Note 1.The quantity at the specific No. "None" is delivered per bag (100pcs.). If needed, please order the products per bag.

■Crimping Contact



Part Number	CL No.	Packaging Type	Quantity	Finish	RoHS2
DF4-2428PCF(05)	544-0020-3-05	Reel	10,000	Tin plating	Yes
DF4-2428PC(05)	544-0021-6-05	Bag	100	Tin plating	res

Applicable Cable (Tin plating Annealed copper wire)

Conductor Size	Recommended Cable	Jacket Diameter	
AWG24 (11 cores./0.16mm)	UL1061		
AWG 26 (7cores./0.16mm)	OLIOOT	<i>ϕ</i> 0.75 to <i>ϕ</i> 1.2mm	
AWG 28 (7cores./0.127mm)	UL1061/1007		

Note:If other cables are used instead of the applicable cable, contact Hirose sales department.


Strip Length: 1.3 to 1.9mm

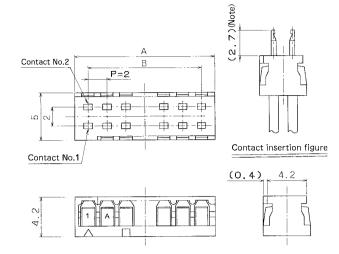
◆Applicable Crimping Tool

Туре	Part Number	CL No.	Applicable Contact
Applicator	AP105-DF4-2428P	901-4539-0	DF4-2428PCF(05)
Press Main Unit	CM-105	901-0005-4	
Manual Crimping Tool	DF4-TA2428HC	550-0173-6	DF4-2428PC(05)
Extraction Tool	DF-C-PO (B)	550-0179-2	DF4-2428PCF(05)

Note: If any trouble has occurred due to other tools, which are not designated by Hirose, Hirose won't guarantee any products.

■Double Row Crimping Plug





Note: The dip side may be deviated according to the cable thickness and the crimping contact bent up/down.

Unit:mm

Part Number	CL No.	Number of Contacts	Α	В	RoHS2
DF4- 4DP-2C	544-0078-3	4	4.8	2.0	
DF4-12DP-2C	544-0082-0	12	12.8	10.0	
DF4-16DP-2C	544-0084-6	16	16.8	14.0	YES
DF4-18DP-2C	544-0085-9	18	18.8	16.0	TES
DF4-26DP-2C	544-0089-0	26	26.8	24.0	
DF4-28DP-2C	544-0090-9	28	28.8	26.0	

Note 1.The quantity at the specific No. "None" is delivered per bag (100pcs.). If needed, please order the products per bag.



1. Recommended	Flow: 250°C for 3 seconds	
Soldering Condition	Manual soldering: 290±10℃ for 2 seconds	
	■ If the cable neighboring the connector is bent and unstraightened, secure a large bending radius because the	
	Jacket will be broken by the solder heat and the contact wire will be exposed. The Jacket in this part will be tore.	
	■ After the soldering process. If a stress is applied to the cable in the state where the connector and the cable has heat inside, the Jacket hold area will be loosen. Therefore, carry out the post-soldering	
	operation after the connector has returned to the room temperature	
2. Cleaning Condition	Refer to "Wire-to-Board Connector Guidelines".	
	Don't use a solvent such ass trichloroethylene which invades the cable Jacket. In addition, avoid heat	
	cleaning by a solvent.	
3. Connection Condition	dition Refer to "Wire-to-Board Connector Guidelines : ETAD-H1023-00".	

HIROSE ELECTRIC CO.,LTD.

2-6-3,Nakagawa Chuoh,Tsuzuki-Ku,Yokohama-Shi 224-8540,JAPAN https://www.hirose.com/

